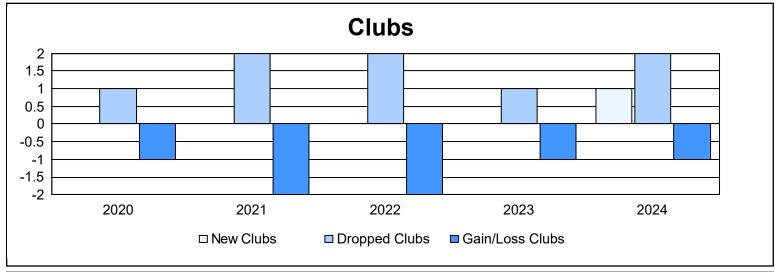
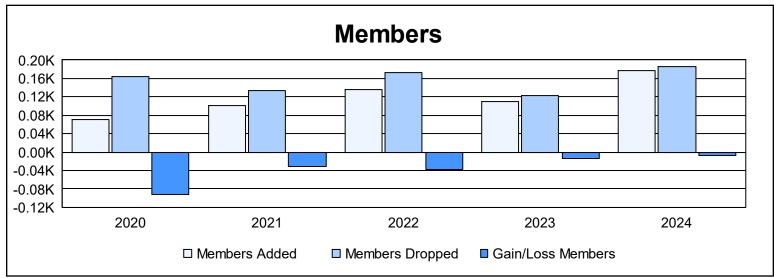
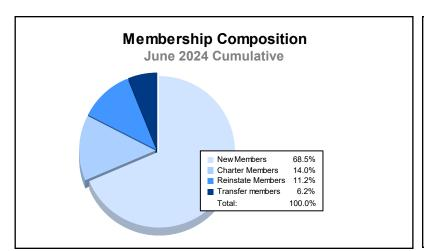
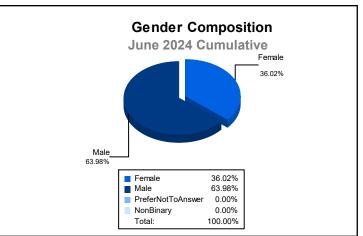
District 31 N As of June 2024 Cumulative

Year	New Clubs	Dropped Clubs	Gain/ Loss Clubs	New Members	Charter Members	Reinstate Members	Transfer Members	Total Member Added	Total Members Dropped	Gain/ Loss Members
2019-2020	0	1	-1	66	0	3	1	70	163	-93
2020-2021	0	2	-2	76	1	19	6	102	133	-31
2021-2022	0	2	-2	109	1	1	24	135	173	-38
2022-2023	0	1	-1	98	2	1	8	109	123	-14
2023-2024	1	2	-1	122	25	20	11	178	185	-7
Average	0	2	-1	94	6	9	10	119	155	-37









MBR0065 Page 2 of 2 8/14/2024 5:23:06PM